2017

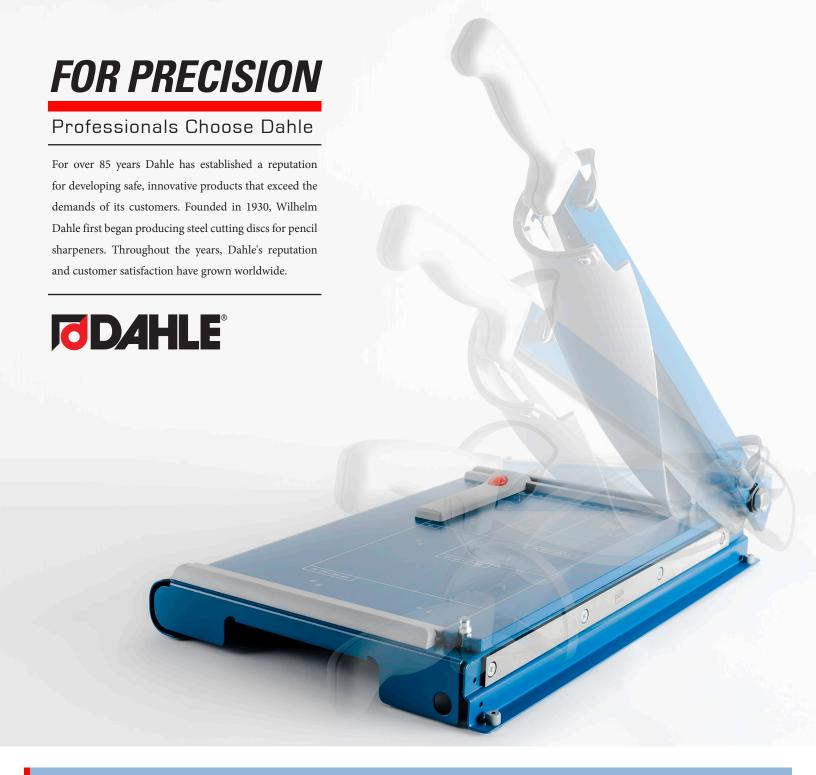
INNOVATIVE

Office Products & Equipment









DAHLE CUTTERS & TRIMMERS



Whether you are trimming a single sheet of paper or a stack of 700, Dahle paper cutters will give you the results you desire. Dahle's precision graduated blades give you the ability to shave the tiniest sliver from your paper. Results of this caliber are made possible from over 80 years of cutting and sharpening experience.


Engineered and developed in Germany, the Dahle name is synonymous with quality and innovation. Dahle offers a complete range of cutting, art, and office products that exceed even the most serious demands for performance. All products are factory tested before release to ensure complete customer satisfaction.

DAHLE CUTTERS & TRIMMERS



Rolling Trimmers

Dahle rolling trimmers are designed for safety and accuracy. They feature a ground, self-sharpening rotary blade that cuts in either direction. It's this sharpening action that helps the trimmer maintain a perfectly honed edge, and produce a clean, burr-free cut. An automatic clamp and carefully screened guides ensure accuracy.



Series	Model	Cut	Capacity	Stand
Personal	507	12 ½"	7 Sheets	
Personal	508	18"	7 Sheets	
Professional	550	141/8"	20 Sheets	
Professional	552	20"	20 Sheets	
Professional	554	28 1/4"	20 Sheets	
Professional	556	37 3/4"	14 Sheets	#696
Professional	558	51 1/8"	12 Sheets	#698
Premium	440	14 1/8"	30 Sheets	
Premium	442	20"	30 Sheets	
Premium	444	26 3/8"	25 Sheets	
Premium	446	36 1/8"	22 Sheets	#796
Premium	448	51 1/8"	20 Sheets	#798
Premium	472	72"	12 Sheets	#799

Large Format Rolling Trimmers

Perfect for larger applications, these heavy duty trimmers include a sturdy metal stand and paper catch. This compact stand provides the perfect height for trimming. These



trimmers also feature a ground self-sharpening cutting blade that cuts in either direction. Premium Series trimmers will cut mat board.

Series	Model	Cut	Capacity	Stand
Professional	556 S	37 3/4"	14 Sheets	Included
Professional	558 S	51 1/8"	12 Sheets	Included
Premium	446 S	36 1/8"	22 Sheets	Included
Premium	448 S	51 1/8"	20 Sheets	Included
Premium	472 S	72"	12 Sheets	Included

Guillotines

Dahle Guillotines offer innovative safety features that include either a hand guard or a rotary safety shield for protection. Pro and Premium models feature a ground, self-

sharpening blade that produces a clean, burr-free cut. An easily adjustable backstop saves time and ensures accuracy during repetitive cutting.



Series	iviouei	GUL	Сарасну
Vantage [®]	12e	12"	15 Sheets
Vantage®	15e	15"	15 Sheets
Vantage®	18e	18"	15 Sheets
Professional	533	13 3/8"	15 Sheets
Professional	534	18"	15 Sheets
Professional	560	13 3/8"	25 Sheets
Premium	561	14 1/8"	35 Sheets
Premium	564	14 1/8"	40 Sheets
Premium	565	15 1/8"	35 Sheets
Premium	567	21 5/8"	35 Sheets
Premium	569	27 ½"	35 Sheets

Large Format Guillotines

These commercial grade cutters are designed to cut large amounts of paper with your safety in mind. Each cutter has built-in features that will make your cutting task a safe



and pleasurable experience. Includes an integrated stand for proper cutting height and leverage. An optional laser guide will ensure accuracy.

Series	Model	Cut	Capacity	Laser
Premium	580	32"	30 Sheets	#797
Premium	585	43 1/4"	30 Sheets	#797



GERMAN ENGINEERED

Dahle products are carefully wengineered in Germany using the strictest standards for quality and safety. Each cutting edge is either CNC milled or precision ground to provide the cleanest cut possible. Our alignment guide is carefully squared by hand to ensure the accuracy our customers have come to expect from Dahle. To guarantee a pleasurable user experience, innovative safety features are integrated into each design. From automatic rotary guards to acrylic safety shields, each product is developed with your personal protection in mind.







EXPERIENCE

On April 1, 1930, Wilhelm

Dahle began producing steel

blades for pencil sharpeners in

Coburg, Germany. For 85 years we have refined our products to represent the very best available, including features such as our Automatic Cutting System

- available only on Dahle's

Rotary Sharpeners. Whether

you need a fine point or a blunt

tip, Dahle's Automatic Cutting System pulls the pencil in, sharpens to the desired setting, then spins freely to prevent over-sharpening. This not only

gives you a perfect edge, but

also prevents pencil waste.

DAHLE STACK CUTTERS



Stack Cutters

Dahle Professional Stack Cutters are manually operated, but make easy cutting of up to 700 sheets of paper at a time. Safety shields can be found on either side of the cutting blade and will not allow the blade to move while they are in the up position. A ground steel blade ensures a clean cut. Optional stands ensure proper height and leverage.







Model	Cut Length	Capacity	Optional Stand
842	16 %"	200 Sheets	#712
846	16 %"	500 Sheets	#712
848	18 %"	700 Sheets	#718

Capacity - 200 sheets Shown on Optional Stand

Capacity - 500 sheets Shown on Optional Stand

Capacity - 700 sheets Shown on Optional Stand

DAHLE ART & OFFICE



Scissors & Shears

Dahle scissors and shears are designed to accommodate the needs and comfort of both personal and professional users. Our handles are form fitting to gently fit around your fingers and reduce fatigue during use. With a wide range of sizes and cutting capabilities they are guaranteed to produce a clean, straight cut.

 Wantage® Scissors

 Model
 Size

 40005
 5"

 40006
 6"

 40008
 8"



Super Sho	ears	
Model	Size	Ω
50004	4"	
50005	5"	
50006	6"	
50007	7"	
50008	8"	
50009	9"	
50010	10"	
50038	8"	_

Sharpeners

From our pocket sized wedge sharpeners to our ergonomically correct "Chubby", these sharpeners feature a replaceable steel cutting blade. The Rotary Sharpeners feature Dahle's exclusive Automatic Cutting System. This sharpens to the desired point setting, and then spins freely to prevent over-sharpening.

53459	Metal Wedge Sharpener
53485	Metal Double Hole Wedge
53461	Canister Sharpener
53463	Canister Sharpener
53465	Double Hole Canister
53460	"Chubby" Canister Sharpener

Mouci	Description
133	Personal Rotary Sharpener
155	Pro Rotary Sharpener
166	Premium Rotary Sharpener
	Accepts Oversized Artist Pencils

Rotary Sharpeners

Lead Pointers - For 2mm Leads		
Model	Description	
53484	Compact Lead Pointer	
301	Precision Lead Pointer	





Vantage® Cutting Mats

Model 10670

Protecting your work surface is the function of a cutting mat, but there's a lot more to Dahle's Vantage* Self-Healing Mats. These mats are self-healing and constructed using


Color

Black

5 layers of PVC plastic. It's this specialized formation of plastic that allows cuts to just disappear— which greatly prolongs the life of the mat.







Size

9" x 12"

mouoi	UIZU	00101
10690	9" x 12"	Blue
10691	12" x 18"	Blue
10692	18" x 24"	Blue
10693	24" x 36"	Blue
10694	36" x 48"	Blue
		3

Model Size

Model	Size	Color
10680	9" x 12"	Clear
10681	12" x 18"	Clear
10682	18" x 24"	Clear
10683	24" x 36"	Clear
10684	36" x 48"	Clear

53459

NOVUS STAPLERS

Standard Clinch Staplers

The compact Novus B4 and the larger B5 feature a steel driven stapling mechanism that provides superior performance, strength, and durability. The dual guide system





ensures the legs of each staple have even pressure until it clinches your documents. These staplers produce a standard clinch, temporary pin, or tack.

Model	Color	Capacity	Depth	Dimensions
B4	Black	40 Sheets	2 %"	5 3/8" x 1 1/2" x 2 1/2"
B4	Blue	40 Sheets	2 %"	5 3/8" x 1 1/2" x 2 1/2"
B4	Grey	40 Sheets	2 %"	5 3/8" x 1 1/2" x 2 1/2"
B5	Black	40 Sheets	4 1/8"	7" x 1 ½" x 2 ½"
B5	Blue	40 Sheets	4 1/8"	7" x 1 ½" x 2 ½"
B5	Grey	40 Sheets	4 1/8"	7" x 1 ½" x 2 ½"

Flat Clinch Staplers

Novus <u>B5</u>FC

50 sheet capacity

Novus Flat Clinch Staplers not only clinch your documents together, but also press the staple legs flat for up to 30% more filing space. Both sizes feature a steel driven stapling



mechanism that provides superior performance, strength, and durability. These staplers are capable of producing a flat clinch, temporary pin, or tack.

Model	Color	Capacity	Depth	Dimensions
B4FC	Black	50 Sheets	2 %"	5 %" x 1 ½" x 3"
B4fc	Blue	50 Sheets	2 %"	5 %" x 1 ½" x 3"
B4fc	Grey	50 Sheets	2 %"	5 %" x 1 ½" x 3"
B5fc	Black	50 Sheets	3 %"	7 %" x 1 %" x 3"
B5fc	Blue	50 Sheets	3 %"	7 %" x 1 %" x 3"
B5fc	Grey	50 Sheets	3 %"	7 %" x 1 %" x 3"

B8_{FC} Power On Demand Stapler

The innovative Novus B8FC incorporates the industry's only Power-on-Demand (POD) technology that requires 70% less effort to staple. Just lift the top lever



and experience the benefits of stapling up to 50 sheets of paper from across your desk! This Flat Clinch stapler also provides up to 30% more filing space.

Model	Color	Capacity	Depth	Dimensions
B8FC	Black	50 Sheets	2 %"	7 %" x 1 %" x 3 %"

B17 Long Arm Stapler

The Novus B17 is a unique stapler with an 11 ¾" reach. It features an adjustable depth guide to ensure you staple at the desired depth each and



every time. With the added ability of temporary pinning, the B17 is ideal for stapling across large documents, binding booklets, and everyday stapling.

Model	Capacity	Depth	Dimensions
B17	40 Sheets	11 ¾"	16 ½" x 2 ¾" x 2 ¾"

Heavy Duty Staplers

Designed and developed in Germany, these rugged staplers are capable of continually stapling large quantities of paper with minimal effort. They feature an innovative Anti-Blocking System (ABS) which prevents the possibility of a staple jam. A depth guide and Automatic Bypass System is standard on all models.

Model	Description	Capacity	Throat	Anti Jam	Bypass	Warranty	Dimensions
B40	Heavy Duty Stapler	100 Sheets	2 1/8"	•	•	10 Years	10 ½" x 2 ¾" x 5 ¾"
B50	Heavy Duty Stapler	140 Sheets	3"	•	•	25 Years	14" x 4 ½" x 6 ¾"
B52	Heavy Duty Stapler	20-170 Sheets	4 1/4"	•	•	25 Years	12" x 4" x 10 %"
B54	Heavy Duty Stapler-Long Arm	20-170 Sheets	9 7/8"	•	•	25 Years	17 ¾" x 4" x 11"
B56	Heavy Duty Stapler	20-210 Sheets	3"	•	•	25 Years	14 1/4" x 3 1/2" x 10 1/4"
						0	

Novus B40 100 sheet capacity









20-210 sheet capacity

Novus Premium Staples

Model	Length	Quantity
24/6 Super	6mm	1000
24/8 Super	8 _{mm}	1000
23/8 Super	8 _{mm}	1000

Model	Length	Quantity
23/10 Super	10mm	1000
23/13 Super	13 _{mm}	1000
23/15 Super	15mm	1000
	23/10 Super 23/13 Super	23/10 Super 10mm 23/13 Super 13mm

Model	Length	Quantity
23/17 Super	17 _{mm}	1000
23/20 Super	20 _{mm}	1000
23/24 Super	24 mm	1000



INNOVATION

Since 1949, the Novus name has been synonymous with quality and innovation. Whether we're developing new technologies, or improving our existing products, we continue to lead the industry in design, performance, and reliability.

Our exclusive B8FC features Power-On-Demand (POD) technology which allows you to staple more paper with 70% less effort. For commercial applications, Novus Heavy Duty Staplers can staple up to 210 sheets and accommodate a variety of staple lengths.







SMARTPOWER

From production to operation, Dahle takes environmental conservation very seriously. This is why Dahle shredders operate using our intuitive SmartPower Energy Management System. This multi-stage system reduces power consumption after ten minutes of sitting idle (sleep mode), and completely powers down to a 0% energy draw after 30 minutes of inactivity. This makes Dahle the most energy efficient shredders on the market. The benefits of Dahle SmartPower will appeal to those interested in conserving energy as well as reducing electrical costs.







Secure information should never fall into the wrong hands. Dahle paper shredders are your best line of defense in preventing unauthorized access to secure information. Whether it's personal credit card statements or Top Secret government documents, Dahle has a shredder that will meet your needs. We offer four series of shredders that provide different levels of convenience features and user options.









Dahle Shredder Sizes

There are many things to consider when purchasing a shredder and all the variables can seem overwhelming. Along with sheet capacity, motor size, and waste volume, it's also important to consider how much and how often

you plan to shred, the number of people who will use the shredder, the security needs you require, and your anticipated company growth.



Deskside

Up to 100 sheets/day 8.75" Feed Width 7 Models Available

Small Office

Up to 400 sheets/day 9.5" & 10.25" Feed Widths 11 Models Available

Office

Up to 2,000 sheets/day 12" Feed Width 6 Models Available

Small Department

Up to 8,000 sheets/day 16" Feed Width 6 Models Available

Department

Up to 12,000 sheets/day 9.5" & 10.25" Feed Widths 6 Models Available

High Capacity

day 28,000 sheets/day (2039x) dths Up to 2 tons/day (2045x) e 5 Models Available

DAHLE PAPER & MULTI+MEDIA SHREDDERS




DA			<i>,,</i>	IOLIITI	ILDIF	1 0111	ILDD	/_//							<u> </u>
Model	Feed Width	Capacity #20/#16	Security Level	Shred Size	Waste Volume	Speed feet/min	Decibel Level		CDs/ DVDs	Smart Clean Safe ESP M. Power TEC® Tech	HP Auto Oil Oiler Free	Shredder	rranty Cylinders	Dimensions length x width x height	Weight
<u>Desks</u>	ide S	hreddo	ers												
22022	8.75"	7/9	P-4	3/16" x 1 3/16"	4 gal	10 f/m	59 dB	•			•	1 year	5 years	7" x 12.5" x 15.5"	8 lbs
22092	8.75"	10 / 12	P-4	³ / ₁₆ " x 1 ³ / ₈ "	4 gal	14 f/m	62 dB	•	•		•	1 year	5 years	7.75" x 12.25" x 16.5"	14 lbs
22312	8.75" 8.75"	15 / 17	P-4	³ / ₁₆ " x 1 ⁷ / ₁₆ "	7 gal	9 f/m	53 dB	•	•		•	1 year	5 years	11" x 14.25" x 21"	24 lbs
22318	8.75"	6/8	P-4 P-4	³ / ₁₆ " x 1 ¹ / ₁₆ " ¹ / ₈ " x ³ / ₈ "	9 gal 5 gal	11 f/m 11 f/m	52 dB 52 dB	•	•			1 year 1 year	5 years 5 years	13" x 15.5" x 25.5" 10.75" x 15" x 21"	32 lbs 26 lbs
40104	8.75"	12 / 15	P-2	1/8"	8 gal	22 f/m	49 dB	•		•		2 years	Lifetime	13.75" x 17" x 24.75"	49 lbs
40114	8.75"	8 / 10	P-4	1/8" x 1 9/16"	8 gal	22 f/m	50 dB	•		•		2 years	Lifetime	13.75" x 17" x 24.75"	49 lbs
<u>Small</u>	Office	<u>e Shre</u>	<u>dders</u>												
50114	9.5"	10 / 12	P-4	³ / ₁₆ " x 1 ¹ / ₄ "	8 gal	22 f/m	44 dB	•		•	•	2 years	Lifetime	13.75" x 17" x 24.75"	51 lbs
50214	9.5"	10 / 12	P-4	³ / ₁₆ " x 1 ¹ / ₄ "	11 gal	22 f/m	46 dB	•		•	•	2 years	Lifetime	13.75" x 17" x 28"	52 lbs
40206	9.5"	18 / 22	P-2	1/4"	11 gal	20 f/m	47 dB	•	•	•		2 years	Lifetime	13.75" x 17" x 28"	55 lbs
40214	9.5"	9 / 11	P-4	1/8" x 1 9/16"	11 gal	20 f/m	46 dB	•		•		2 years	Lifetime	13.75" x 17" x 28"	55 lbs
41214	9.5"	9 / 11	P-4	1/8" x 1 9/16"	11 gal	20 f/m	46 dB	•		• • • •	•	2 years	Lifetime	13.75" x 17" x 28"	57 lbs
50314	10.25"	16 / 18	P-4	³⁄16" x 1 ¼"	23 gal	20 f/m	46 dB	•	•	•	•	2 years	Lifetime	17.25" x 21.5" x 34.25"	83 lbs
40306	10.25"	20 / 24	P-2	1/4"	23 gal	14 f/m	47 dB	•	•	•		2 years	Lifetime	17.25" x 21.5" x 34.25"	88 lbs
40314	10.25"	13 / 16	P-4	½" x 1 1/16"	23 gal	10 f/m	46 dB	•	•	•		2 years	Lifetime	17.25" x 21.5" x 34.25"	88 lbs
40330	10.25"	6/8	P-6	¹ / ₃₂ " x ⁷ / ₁₆ "	23 gal	12 f/m	47 dB			•	•	2 years	1 year	17.25" x 21.5" x 34.25"	88 lbs
41314	10.25"	13 / 16	P-4	½" x 1 ½16"	23 gal	10 f/m	46 dB	•	•		•	2 years	Lifetime	17.25" x 21.5" x 34.25"	88 lbs
41322	10.25"	9 / 11	P-5	¹ / ₁₃ " x ⁹ / ₁₆ "	23 gal	14 f/m	46 dB	•		• • • •	•	2 years	Lifetime	17.25" x 21.5" x 34.25"	88 lbs
Office	Shre	dders													
50414	10.25"	16 / 18	P-4	³ / ₁₆ " x 1 ¹ / ₄ "	30 gal	20 f/m	46 dB	•	•	•	•	2 years	Lifetime	17.25" x 21.5" x 36.75"	92 lbs
40406	10.25"	30 / 34	P-2	1/4"	30 gal	22 f/m	51 dB	•		•		2 years	Lifetime	17.25" x 21.5" x 36.75"	100 lbs
40414	10.25"	20 / 24	P-4	1/8" x 1 9/16"	30 gal	20 f/m	52 dB	•	•	•		2 years	Lifetime	17.25" x 21.5" x 36.75"	100 lbs
40430	10.25"	9 / 11	P-6	¹ / ₃₂ " x ⁷ / ₁₆ "	30 gal	20 f/m	52 dB			•	•	2 years	1 year	17.25" x 21.5" x 36.75"	100 lbs
41414	10.25"	20 / 24	P-4	½" x 1 1 16"	30 gal	20 f/m	52 dB	•	•		•	2 years	Lifetime	17.25" x 21.5" x 36.75"	100 lbs
41422	10.25"	12 / 14	P-5	¹ / ₁₃ " x ⁹ / ₁₆ "	30 gal	20 f/m	53 dB	•	•	• • • •	•	2 years	Lifetime	17.25" x 21.5" x 36.75"	100 lbs
mall	Dena	rtmen	t Shre	dders											
50464	12"	24 / 26	P-4	³ / ₁₆ " x 1 ¹ / ₄ "	30 gal	20 f/m	52 dB	•	•	•	•	2 years	Lifetime	17.25" x 21.5" x 36.75"	115 lbs
40506	12"	32 / 36	P-2	1/4"	38 gal	16 f/m	46 dB	•	•	•		2 years	Lifetime	20" x 29" x 34.5"	132 lbs
40514	12"	20 / 24	P-4	1/8" x 1 9/16"	38 gal	16 f/m	52 dB	•	•	•		2 years	Lifetime	20" x 29" x 34.5"	132 lbs
40530	12"	10 / 12	P-6	¹ / ₃₂ " x ⁷ / ₁₆ "	38 gal	15 f/m	50 dB			•	•	2 years	1 year	20" x 29" x 34.5"	132 lbs
41514	12"	20 / 24	P-4	½" x 1 ½"	38 gal	16 f/m	52 dB	•	•		•	2 years	Lifetime	20" x 29" x 34.5"	132 lbs
41522	12"	11 / 13	P-5	¹ / ₁₃ " x ⁹ / ₁₆ "	38 gal	16 f/m	53 dB	•	•	• • • •	•	2 years	Lifetime	20" x 29" x 34.5"	132 lbs
)epar	tment	Shred	lders									,			
50564	16"	20 / 22	P-4	3/16" X 1 1/4"	45 gal	30 f/m	54 dB	•	•	•		2 years	Lifetime	20" x 29" x 38"	155 lbs
40606	16"	36 / 40	P-2	1/4"	45 gal	26 f/m	50 dB	•	•	•		2 years	Lifetime	20" x 29" x 38"	198 lbs
40614	16"	25 / 28	P-4	½" x 1 ½16"	45 gal	26 f/m	54 dB	•	•	•		2 years	Lifetime	20" x 29" x 38"	198 lbs
40630	16"	11 / 13	P-6	¹ / ₃₂ " x ⁷ / ₁₆ "	45 gal	26 f/m	50 dB			•		2 years	1 year	20" x 29" x 38"	198 lbs
41614	16"	25 / 28	P-4	¹ / ₈ " x 1 ⁹ / ₁₆ "	45 gal	26 f/m	54 dB				•	2 years	Lifetime	20" x 29" x 38"	198 lbs
41622	16"	15 / 19	P-5	¹ / ₁₃ " x ⁹ / ₁₆ "	45 gal	26 f/m	54 dB	•	•	• • • •	•	2 years	Lifetime	20" x 29" x 38"	198 lbs
liah (:anac	ity Sh	reddei	rs											
20390	16"	55 / 60	P-2	1/4"	50 gal	22 f/m	60 dB	•	•			2 years	Lifetime	24" x 27.5" x 46.5"	323 lbs
20392	16"	25 / 30	P-5	1/13" X 9/16"	50 gal	22 f/m	60 dB	•	•		•	2 years	Lifetime	26" x 27.5" x 46.5"	328 lbs
20396	16"	38 / 43	P-4	1/8" x 1 9/16"	50 gal	22 f/m	64 dB	•	•		•	2 years	Lifetime	26" x 27.5" x 46.5"	328 lbs
20452	17"	85 / 100	P-2	1/4"	50 gal	41 f/m	67 dB	•	•	208v 3 phase service	Available	2 years	Lifetime	29.75" x 28.75" x 63.75"	717 lbs
20453	17"	65 / 85	P-3	½" x 3 ½"	50 gal	42 f/m	67 dB	•	•	208v 3 phase service	Available	2 years	Lifetime	29.75" x 28.75" x 63.75"	717 lbs
ligh S	Securi	ity Shr	edder	S (For Gover	nment U	se)									
20434ds	9.5"	4/6	P-7	1mm x 4.7mm	6 gal	13 f/m	50 dB					2 years	1 year	14" x 16" x 18"	88 lbs
40334	10.25"	5/7	P-7	1mm x 4.7mm	23 gal	22 f/m	50 dB			•	•	2 years	1 year	18.25" x 21.5" x 34.25"	88 lbs
40434	10.25"	8 / 10	P-7	1mm x 4.7mm	30 gal	22 f/m	52 dB			•	•	2 years	1 year	18.25" x 21.5" x 36.75"	100 lbs
40534	12"	8 / 10	P-7	1mm x 4.7mm	38 gal	23 f/m	52 dB			•	•	2 years	1 year	21" x 29" x 34.5"	132 lbs
20394	16"	9 / 11	P-7	1mm x 4.7mm	50 gal	35 f/m	56 dB				•	2 years	1 year	26" x 29.5" x 46.5"	228 lbs
41334	10.25"	5/7	P-7	1mm x 4.7mm	23 gal	22 f/m	50 dB				•	2 years	1 year	18.25" x 21.5" x 34.25"	88 lbs
41434	10.25"	8 / 10	P-7	1mm x 4.7mm	30 gal	22 f/m	52 dB				•	2 years	1 year	18.25" x 21.5" x 36.75"	100 lbs
41534	12"	8 / 10	P-7	1mm x 4.7mm	38 gal	23 f/m	52 dB			• • • •	•	2 years	1 year	21" x 29" x 34.5"	132 lbs
						,									
ıırea	uer 5	upplie	<u> </u>												

Model #	Description
20723	Shred Bags- For 401xx, 501xx shredders (200/box)
20724	Shred Bags- For 402xx, 412xx, 502xx shredders (100/box)
20725	Shred Bags- For 403xx, 413xx, 503xx, 404xx, 414xx, 504xx shredders (100/box)
20726	Shred Bags- For 405xx, 415xx, 505xx, & larger shredders (100/box)

Model #	Description
20710	CleanTEC* Filter for all DAHLE CleanTEC* Shredders
20721	Dahle Shredder Oil- 6 - 12 oz. bottles
20722	Dahle Shredder Oil- 4 - 1 gal. bottles





DAHLE Shredders Standard Features

- 1 All Steel Frame: Keeps the cutting cylinders in perfect alignment for optimal performance.
- Solid Cutting Head: A solid block of German Steel is milled to create each cutting cylinder.
- 3 Door Open Interlock: Prevents the shredder from operating with the door open. This safety feature is found on all models.
- (4) Thermally Protected Motor: Prevents the motor from overheating during extended use.
- Rubber Shock Mounts: Provides a barrier between the cutting head and cabinet to isolate noise and reduce vibration.
- Shred Bag: Features gusseted sides to expand to the shredders maximum internal capacity.
- Wooden Cabinet w/Swivel Casters: Attractive cabinet blends in with any decor and the swivel casters allow for easy movability.
- (8) SmartPower Energy Management: Reduces power consumption when idle, and eliminates power use after 30 minutes of inactivity.
- Chain Driven: Provides slip-free power to the cutting mechanism for maximum throughput.

*Some components not available on certain models.

DAHLE CleanTEC® Special Features

- **Dust Filtration:** Eliminates up to 98% of the shredders fine dust particles and provides a cleaner, healthier work environment.
- Safe Technology: Verbal and Contact Emergency Shutdown. Simply yell "Stop" or hit the top cover and the shredder immediately stops.
- **ESP Protection:** The shredder "knows" how much you're shredding and will not operate if sheet capacity is exceeded.
- EvenFlow Lubricator: This automatic oiler provides slow, continuous lubrication across the entire cutting mechanism.



Dahle North America, Inc. 49 Vose Farm Road Peterborough, NH 03458 (800) 995.1379 / www.dahle.com

